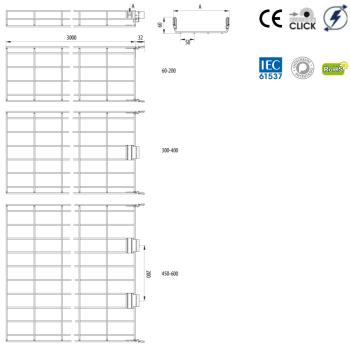


Rejiband RAPIDE (Ref: 60512060)

03/12/2020

1/4





Description

Wire mesh tray with rapid click system, from 60 mm height, width60 mm, made of steel, finished in electrogalvanised with safety edge for support and cable management. The Rejiband Rapide cable tray is composed of electro-welded mesh rods that provide great strength and elasticity. The ease of assembly, thanks to its flexibility and its Click system for quick connection, allows the union between sections of trays without the need for screws, which means a saving in material and labour cost. Manufactured according to international standard IEC 61537. It is distributed in different sizes.

Advantages

High resistance, flexibility and adaptable to each project providing a saving of more than 30% in the installation.

Rounded safety edge that prevents damage to the cables and harm to the installer.

Rapid connection system with pre-fitted couplers reduces installation time by 40%.

Electrical continuity guaranteed according to standard IEC61537.

Electrogalvanised finish (standard EN-ISO 2081), silver colour, suitable for indoor installations. Corrosion resistance class 3.

Applications

Rapid installation of wire mesh trays for the Support, management and distribution of cables in Electrical and/or telecommunications installations in: Civil Works, Tunnels, Car Parks, Public Buildings, Shopping Centres, Major Infrastructures, Airports, Underground and Railway, Tertiary sector and industrial applications: Naval, Petrochemical, Textile, Chemical and Food.

Solutions







CENTROS DE DATOS EDIFICACIÓN. TERCIARIO RESISTENCIA AL FUEGO















Rejiband RAPIDE (Ref: 60512060)

03/12/2020

2/4

Product data				
Finish	E.G.	Material	Steel with surface coating	
Fire Resistance	A1 No combustible	Resistance Class	Class 3	
Flange	60	Section (mm2)	2492	
Impact Strength (J)	20	Width (mm)	60	
kg/m	0.599	Working temperature range (°C)	-50°/ 150°	
m	18 m			

Coatings

PG/GS - Pre-Galvanised Finish. Resistance to corrosion according to EN-10346. Adequate for indoor installations.

EZ - Electrogalvanized, white, according to EN ISO 2081. Electrolytic zinc protection adequate for indoor installations.

BC - Electrogalvanized Bycro, yellow, in compliance with EN ISO 2081. Improved resistance to corrosion, especially adequate for demanding indoor installations.

GC - Hot-dipped galvanizing in compliance with EN ISO 1461. Appropriate for outdoor installations and aggressive environments.

BLACK C8 - High Resistance coating, Black Colour. Neutral Salt Spray Chamber test >1000 h acc. to ISO 9227.

 $\textbf{304} \ \textbf{and} \ \textbf{316L} \ \textbf{stainless} \ \textbf{steel}, in compliance with EN 10088 \ \textbf{standard}, with \ \textbf{passivated} \ \textbf{Thermicron} \ \textbf{treatment}. \\ \textbf{Appropriate} \ \textbf{for outdoor installations} \ \textbf{and} \ \textbf{highly} \ \textbf{aggressive} \ \textbf{environments}. \\ \textbf{Appropriate} \ \textbf{for outdoor installations} \ \textbf{and} \ \textbf{highly} \ \textbf{aggressive} \ \textbf{environments}. \\ \textbf{Appropriate} \ \textbf{for outdoor installations} \ \textbf{and} \ \textbf{highly} \ \textbf{aggressive} \ \textbf{environments}. \\ \textbf{Appropriate} \ \textbf{for outdoor installations} \ \textbf{and} \ \textbf{highly} \ \textbf{aggressive} \ \textbf{environments}. \\ \textbf{Appropriate} \ \textbf{for outdoor installations} \ \textbf{and} \ \textbf{highly} \ \textbf{aggressive} \ \textbf{environments}. \\ \textbf{Appropriate} \ \textbf{for outdoor installations} \ \textbf{and} \ \textbf{highly} \ \textbf{aggressive} \ \textbf{environments}. \\ \textbf{Appropriate} \ \textbf{for outdoor installations} \ \textbf{and} \ \textbf{highly} \ \textbf{aggressive} \ \textbf{environments}. \\ \textbf{Appropriate} \ \textbf{for outdoor installations} \ \textbf{and} \ \textbf{highly} \ \textbf{aggressive} \ \textbf{environments}. \\ \textbf{Appropriate} \ \textbf{for outdoor installations} \ \textbf{and} \ \textbf{highly} \ \textbf{aggressive} \ \textbf{environments}. \\ \textbf{Appropriate} \ \textbf{for outdoor installations} \ \textbf{and} \ \textbf{highly} \ \textbf{aggressive} \ \textbf{and} \$











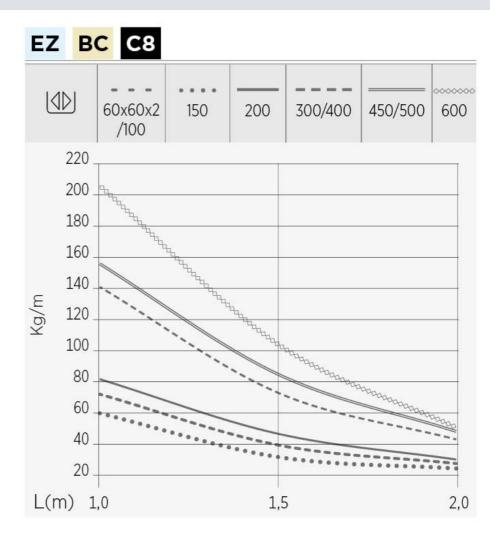
Rejiband RAPIDE (Ref: 60512060)

03/12/2020

3/4

Load diagrams

		mm²
	60	2.520
	100	4.420
	150	6.783
	200	9.333
60	300	14.050
	400	19.050
	450	21.500
	500	24.050
	600	29.050









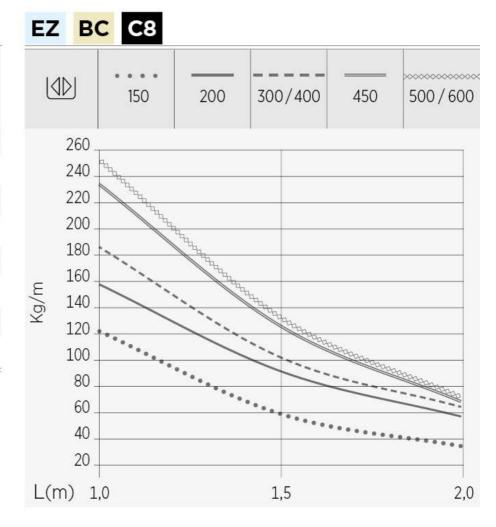




03/12/2020 4/4

Rejiband RAPIDE (Ref: 60512060)

		mm²
	100	7.462
	150	11.562
	200	16.290
100	300	25.290
100	400	34.290
	450	39.396
	500	43.290
	600	52.290



Product applications







